

Lost momentum

15 Nov, 2024

45.8 -1.2 Contracting
October Monthly Change Faster Rate

New Zealand's manufacturing sector showed contraction at a faster rate during October, according to the latest BNZ – BusinessNZ Performance of Manufacturing Index (PMI).

The seasonally adjusted PMI for October was 45.8 (a PMI reading above 50.0 indicates that manufacturing is generally expanding; below 50.0 that it is declining). This was down from 47.0 in September, and the lowest level of activity since July 2024. The sector has now been in contraction for 20 consecutive months.

BusinessNZ's Director, Advocacy Catherine Beard said that despite some momentum over the previous few months that saw the results for the sector getting progressively closer to the no change mark of 50.0, October's result halted that.

"The key sub-index result for Production (44.5) fell 3.4 points from September, while both Employment (45.8) and Deliveries (44.6) dropped one point. In contrast, Finished Stocks (47.4) lifted 0.7 points, while New Orders (49.0) rose 1.1 points and at its highest level since May 2023.

The proportion of negative comments from respondents stood at 53.5% in October. This was down from 63.5% in September, 64.2% in August, 71.1% in July and 76.3% in June. Negative comments typically focused on the general economic downturn.

BNZ's Senior Economist Doug Steel said that "despite lower interest rates, the manufacturing sector continues to face significant headwinds. Recent business surveys have shown a sharp contrast between improved expectations for activity and weak current conditions".

VIEW THE TIME SERIES DATA



Catherine Beard Director, Advocacy BusinessNZ

Main Indices

Production
44.5

Deliveries
44.6


Employment
45.8

Finished Stocks

New Orders
47.4

49.0

Regional Results





Manufacturing Snapshot

Reality check

The Performance of Manufacturing Index (PMI) fell from 47.0 to 45.8 in October. The latest outturn is a reality check after three consecutive months of improvement in the PMI.

Read more

Production struggling

All the PMI sub-indices remain in contraction and well below their long-run averages. In October, the PMI production index decreased the most from 47.9 to 44.5.

Read more



Doug Steel
Senior Economist, BNZ
+64 4 474 6923

New orders offer some hope

The PMI new orders index nudged up from 47.9 to 49.0. While it still suggests that new orders are falling slightly, it is another step in the right direction and is not far from indicating an upturn in demand.

Read more

Labour market still deteriorating

Since its peak last year, the total number of jobs in manufacturing has declined by around 14,300 according to the latest quarterly employment survey (QES) data.

Read more

VIEW FULL BNZ MANUFACTURING SNAPSHOT

Sponsor Statement

BNZ is delighted to be associated with the Performance of Manufacturing Index (PMI) and BusinessNZ. This association brings together the significant experience of leading business advocacy body BusinessNZ, and business finance specialist BNZ. We look forward to continuing our association with BusinessNZ and associated regional organisations, and to playing our part in the ongoing development of the New Zealand manufacturing sector.

View Website

PMI Time Series Table

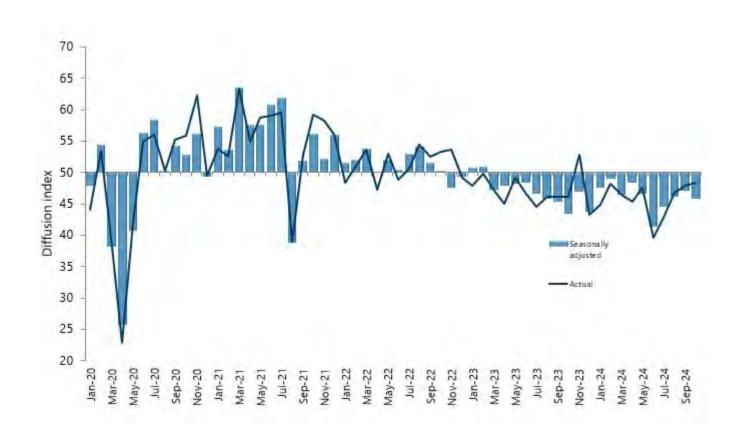
The results are seasonally adjusted.

National Indicies	Oct 2023	Jun 2024	Jul 2024	Aug 2024	Sep 2024	Oct 2024
BNZ - BusinessNZ PMI	43.4	41.3	44.6	46.2	47.0	45.8
Production	42.5	34.9	44.3	46.5	47.9	44.5
Employment	44.3	44.2	43.4	46.9	46.8	45.8
New Orders	45.0	39.4	43.4	47.5	47.9	49.0
Finished Stocks	45.4	47.6	46.3	46.1	46.7	47.4
Deliveries	43.9	45.0	44.7	45.8	45.6	44.6

VIEW THE TIME SERIES DATA

BNZ - BusinessNZ PMI Time Series

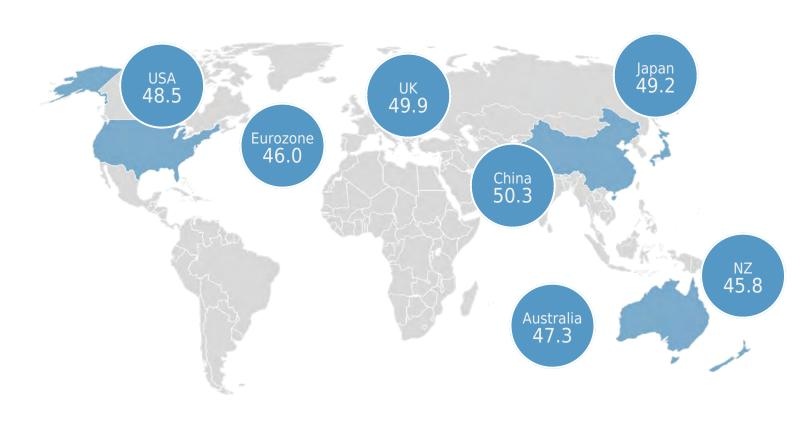
January 2020 - October 2024



International Results

J.P. Morgan Global Manufacturing PMI[™] 04 Nov 2024

49.4



About the PMI

The BNZ - BusinessNZ Performance of Manufacturing Index is a monthly survey of the manufacturing sector providing an early indicator of activity levels. A PMI reading above 50 points indicates manufacturing activity is expanding; below 50 indicates it is contracting. The main PMI and sub-index results are seasonally adjusted.

Media Comment

For media comment, contact: Catherine Beard: 04 496 6560

Technical Comment

For more information or assistance with data interpretation, contact: Stephen Summers: ssummers@businessnz.org.nz

Our Contributors

The BNZ - BusinessNZ PMI contains data obtained through BusinessNZ's regional organisations











Research

Manufacturing Snapshot

15 November 2024

Reality check

The Performance of Manufacturing Index (PMI) fell from 47.0 to 45.8 in October. The latest outturn is a reality check after three consecutive months of improvement in the PMI. Despite lower interest rates, the manufacturing sector continues to face significant headwinds. Recent business surveys have shown a sharp contrast between improved expectations for activity and weak current conditions. The PMI has now been below breakeven for 20 consecutive months and activity still looks soft underfoot.

Production struggling

All the PMI sub-indices remain in contraction and well below their long-run averages. In October, the PMI production index decreased the most from 47.9 to 44.5. While actual manufacturing activity often improves in the lead-up to summer, some manufacturers noted that they have not yet experienced it this year. Our economic forecasts are for manufacturing GDP to contract again in Q3, and then begin to slowly improve from Q4. If this PMI weakness persists, it poses some downside risk to the improvement anticipated.

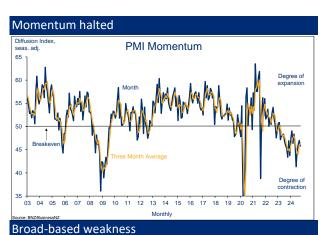
New orders offer some hope

The PMI new orders index nudged up from 47.9 to 49.0. While it still suggests that new orders are falling slightly, it is another step in the right direction and is not far from indicating an upturn in demand. Back in July 2009, the PMI new orders index was the first to move back above 50 after the GFC, ahead of the overall PMI in September that year. The new orders index was also the first to fall below 50 in the current now lengthy period of weakness. While the new orders index latest approach toward 50 is no guarantee that the PMI will subsequently improve, its previous lead indicator qualities offer some hope.

Labour market still deteriorating

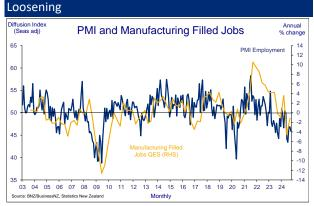
Since its peak last year, the total number of jobs in manufacturing has declined by around 14,300 according to the latest quarterly employment survey (QES) data. The PMI employment index at 45.8 is consistent with net job reduction. While manufacturing employment intentions have improved in some other business surveys, the PMI suggests net labour shedding in manufacturing has continued in October. We continue to expect the labour market to lag the broader economic recovery.

doug_steel@bnz.co.nz



Points PMI Deviation From Average October 2024 2 0 -2 -4 -6 -8 -





www.bnz.co.nz/research Page 1

Manufacturing Snapshot 15 November 2024

Contact Details

BNZ Research

Stephen Toplis Doug Steel Matt Brunt Jason Wong

Head of Research Senior Economist Economist Senior Markets Strategist Senior Interest Rate Strategist

Mike Jones

BNZ Chief Economist

Main Offices

Wellington

Level 2, BNZ Place 1 Whitmore St Private Bag 39806 Wellington Mail Centre Lower Hutt 5045 New Zealand

Toll Free: 0800 283 269

Auckland

80 Queen Street Private Bag 92208 Auckland 1142 New Zealand

Toll Free: 0800 283 269

Christchurch

111 Cashel Street Christchurch 8011 New Zealand

Toll Free: 0800 854 854

Stuart Ritson

This document has been produced by Bank of New Zealand (BNZ). BNZ is a registered bank in New Zealand and is only authorised to offer products and services to customers in New Zealand.

Analyst Disclaimer: The Information accurately reflects the personal views of the author(s) about the securities, issuers and other subject matters discussed, and is based upon sources reasonably believed to be reliable and accurate. The views of the author(s) do not necessarily reflect the views of the NAB Group. No part of the compensation of the author(s) was, is, or will be, directly or indirectly, related to any specific recommendations or views expressed.

BNZ maintains an effective information barrier between the research analysts and its private side operations. Private side functions are physically segregated from the research analysts and have no control over their remuneration or budget. The research functions do not report directly or indirectly to any private side function. The Research analyst might have received help from the issuer subject in the research report.

New Zealand: The information in this publication is provided for general information purposes only, and is a summary based on selective information which may not be complete for your purposes. This publication does not constitute any advice or recommendation with respect to any matter discussed in it, and its contents should not be relied on or used as a basis for entering into any products described in it. Bank of New Zealand recommends recipients seek independent advice prior to acting in relation to any of the matters discussed in this publication.

Any statements as to past performance do not represent future performance, and no statements as to future matters are guaranteed to be accurate or reliable.

Neither Bank of New Zealand nor any person involved in this publication accepts any liability for any loss or damage whatsoever which may directly or indirectly result from any advice, opinion, information, representation or omission, whether negligent or otherwise, contained in this publication.

USA: If this document is distributed in the United States, such distribution is by nabSecurities, LLC. This document is not intended as an offer or solicitation for the purchase or sale of any securities, financial instrument or product or to provide financial services. It is not the intention of nabSecurities to create legal relations on the basis of information provided herein.

www.bnz.co.nz/research