# **BNZ/SEEK Employment Report**



**09 November 2023** 

## **More Down**

Downtrend in job ads solidifies in October

Did the general election add to the recent refrain?

Business staffing intentions are perking up, at least

Candidate availability shadows rise in unemployment rate

## **OVERVIEW**

<b>SEEK NEW JOB ADS</b>					
	Oct-21	Oct-22	Aug-23	Sep-23	Oct-23
m/m % change	4.5	-0.2	1.9	-2.5	-5.6
m/m % change (trend)	1.1	-3.2	-2.7	-2.3	-1.7
3m/3m	-10.2	-0.3	-9.0	-7.2	-5.3
Ann % change (m/m)	37.8	16.9	-26.1	-25.3	-29.4
Ann % change (3m/3m)	44.9	22.0	-24.4	-25.7	-26.9
Ann % change (12m/12m)	47.9	23.2	-11.1	-14.6	-18.1

Seasonally adjusted unless otherwise indicated

October's job advertising fell a more definitive 5.6% in October, fortifying the downward trajectory in the trend. Negativity also remained a feature of the annual comparisons, with October's job ads down 29.4% on this basis. They were also starting to slip beneath pre-COVID yardsticks – and clearly so in per capita terms, considering the population has grown 4.1% since 2019.

#### **Looking past the Election (refrain)**

Clear as the downtrend remains, there is the nagging question of whether the General Election, of 14 October, hampered job advertising to any material degree. Only a few months' more worth of data will help pass judgement on that hypothesis. What we do know is that staffing intentions amongst NZ's business community – looking out 6-12 months or so – has perked up over recent months. This could start to bend the trend in job ads out of its negative ways in due course but, again, that remains to be seen.

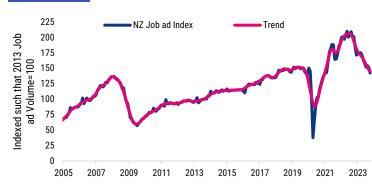
#### Composition

For the meantime, we have to play the jobs ads as we see them. Regionally, it was worth noting the South Island, excluding Canterbury, registered a 10.6% retreat in October, seasonally adjusted – weighed down by a 22% plunge for the (sparsely populated) West Coast. And what was interesting from the industry side was a much more obvious drop in Government & Defence, accelerating weakness in Information & Communication Technology and, conversely, a sizable bounce in Real Estate & Property Services.

#### A decent pointer to rising unemployment

As it turned out, the SEEK series on applications per ad has proved to be a useful pointer to the recent direction, if not the extent, of movement in New Zealand's unemployment rate. The latter rose to 3.9% during the September quarter, compared to the 3.6% level it moved up to in the June quarter. It's been a common message of heat coming out of the labour market this year, after a very tight period in 2021/22.

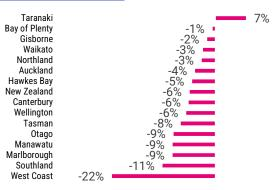
## **NZ JOB ADS**



Source: SEEK, BNZ

### **REGIONAL TRENDS**

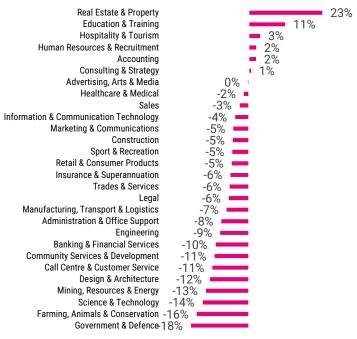




Source: SEEK, BNZ

### **INDUSTRY TRENDS**

#### MoM Change



Source: SEEK, BNZ

# **BNZ/SEEK Employment Report**



## **CONTACT DETAILS**

#### **BNZ RESEARCH**

Stephen Toplis Head of Research +64 4 474 6905 Craig Ebert Senior Economist +64 4 474 6799 **Doug Steel** Senior Economist +64 4 474 6923 Jason Wong Senior Markets Strategist +64 4 924 7652 Stuart Ritson Senior Interest Rates Strategist

+64 9 924 8601

#### **MAIN OFFICES**

Wellington
Level 1, BNZ Place
Whitmore Street
Private Bag 39806
Wellington Mail Centre
Lower Hutt 5045
New Zealand

Toll Free: 0800 283 269 Craig Ebert **Auckland** 

80 Queen Street Private Bag 92208 Auckland 1142 New Zealand

Toll Free: 0800 283 269

Christchurch

111 Cashel Street Christchurch 8011 New Zealand

Toll Free: 0800 854 854

#### **SEEK**

Andy Maxey/ Laura Golden

SEEK E: comms@seek.co.nz P: +64 9884 1295 Lara Daly

Adhesive PR – SEEK E: lara@adhesivepr.nz P: +64 27 597 3709

This document has been produced by Bank of New Zealand (BNZ). BNZ is a registered bank in New Zealand and is only authorised to offer products and services to customers in New Zealand

Analyst Disclaimer: The Information accurately reflects the personal views of the author(s) about the securities, issuers and other subject matters discussed, and is based upon sources reasonably believed to be reliable and accurate. The views of the author(s) do not necessarily reflect the views of the NAB Group. No part of the compensation of the author(s) was, is, or will be, directly or indirectly, related to any specific recommendations or views expressed.

BNZ maintains an effective information barrier between the research analysts and its private side operations. Private side functions are physically segregated from the research analysts and have no control over their remuneration or budget. The research functions do not report directly or indirectly to any private side function. The Research analyst might have received help from the issuer subject in the research report.

New Zealand: The information in this publication is provided for general information purposes only, and is a summary based on selective information which may not be complete for your purposes. This publication does not constitute any advice or recommendation with respect to any matter discussed in it, and its contents should not be relied on or used as a basis for entering into any products described in it. Bank of New Zealand recommends recipients seek independent advice prior to acting in relation to any of the matters discussed in this publication.

Any statements as to past performance do not represent future performance, and no statements as to future matters are guaranteed to be accurate or reliable

Neither Bank of New Zealand nor any person involved in this publication accepts any liability for any loss or damage whatsoever which may directly or indirectly result from any advice, opinion, information, representation or omission, whether negligent or otherwise, contained in this publication.

USA: If this document is distributed in the United States, such distribution is by nabSecurities, LLC. This document is not intended as an offer or solicitation for the purchase or sale of any securities, financial instrument or product or to provide financial services. It is not the intention of nabSecurities to create legal relations on the basis of information provided herein.

SEEK Disclaimer: Data is provided by SEEK and includes the SEEK Employment Index (SEI). All Data is seasonally adjusted unless otherwise stated. The Data should be viewed and regarded as standalone information and should not be aggregated with any other information. The Data is provided in summary form and while care has been taken in its preparation, SEEK makes no representations whatsoever as to its completeness or accuracy. SEEK expressly bears no responsibility or liability for reliance placed by you on the Data or from the use of the Data by you. The SEI measures only new job ads posted within the reported month to provide a clean measure of demand for labour across all classifications. The SEI may differ to the job ad count on SEEK's website due to a number of factors including; 1) seasonal adjustments applied to the SEI; and 2) the exclusion of duplicated job ads from the SEI.